SMC - SURFACE MOUNT CANOPY











5/64" Allen Wrench



Waterproof Wire Connectors



Mounting Hardware

By Others

7

Canopy

Drill Bit and Drill

INSTRUCTIONS PERTAINING TO A RISK OF FIRE, OR INJURY TO PERSONS IMPORTANT SAFETY INSTRUCTIONS

Lighted lamp is HOT!
WARNING - To reduce the risk of FIRE OR INJURY TO PERSONS:
Turn off/unplug and allow to cool before replacing lamp.
Lamp gets HOT quickly! Contact only switch/plug when

turning on.

Do not touch hot lens, guard, or enclosure (see diagram/

picture).

Keep lamp away from materials that may burn.

Do no touch the lamp at any time. Use a soft cloth. Oil

from skin may damage lamo.

Do not operate the luminaire fitting with a missing or damaged shield.

SAVE THESE INSTRUCTIONS

IMPORTANT SAFETY INFORMATION - READ, FOLLOW, AND SAVE ALL SAFETY AND INSTALLATION INSTRUCTIONS

- Product must be installed by a qualified person in a manner consistent with its intended use and in compliance with the National Electrical Code, Canadian Electrical Code, and all Local and Provincial Codes.
- Follow product label information and instructions.
- Qualified Personnel must perform all servicing or relamping of this product.
- Before wiring to power supply and during servicing or relamping, turn off power at fuse or circuit breaker before service.
- The use of accessory equipment not recommended by the manufacturer or installed contrary to instructions may cause an unsafe condition. The use of damaged components may cause an unsafe condition and void product warranty.
- Do not block light emanating from product in whole or part, as this may cause an unsafe condition.
- Never operate the fixture with missing or damaged lens.
 Lens must be cleaned on regular basis.
- Entire fixture may become extremely hot. Do not touch hot lens or fixture body. Do not touch the lamp at any time. Use a clean, dry, soft cloth to handle the lamp. Oil from skin may damage the lamp and cause it to rupture.
- Replace lamp only with correct wattage and type of lamp marked on fixture label
- All gaskets, o-rings and sealing surfaces must be kept clean during installation and service; failure to do this may cause an unsafe condition and void product warranty.

IMPORTANT LISTINGS AND CERTIFICATIONS

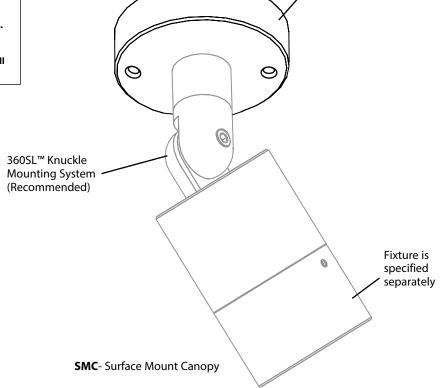
Please refer to the low voltage design guide at www.tekaillumination.com/lvguide before installation for proper wire selection.

. WARNING

360SL™ Knuckle Mounting System recommended for use with SMC.

Installed SMC must face downwards.
Do not install upwards in outdoor installation.

Failure to comply with requirements will void product warranty.



IMPORTANT SAFETY INFORMATION - READ, FOLLOW, AND SAVE THESE INSTALLATION INSTRUCTIONS

TEKAILLUMINATION

40429 Brickyard Drive • Madera, CA 93636 • USA 559.438.5800 • FAX 559.438.5900 www.tekaillumination.com • info@tekaillumination.com

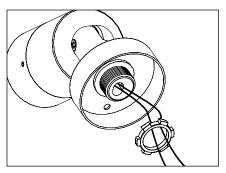
RELEASED 9-8-17

REFERENCE NUMBER INS-2139-00

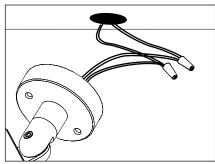
SMC - SURFACE MOUNT CANOPY

PROJECT:	
TYPE:	

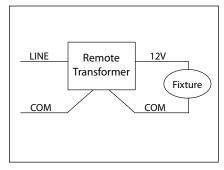
SMC - Surface Mount Installation



- Mount knuckle onto canopy by securing 1/2" NPS stem with provided locknut.
- 2. Pull low voltage wiring from remote 12V transformer (By Others) into position.

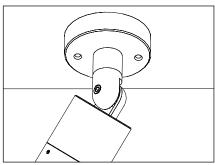


- Make watertight connections from remote transformer to fixture source leads using waterproof wire connectors (By Others). See wiring diagram.
- NOTE: Contractor is responsible for executing water tight splice.



WIRING DIAGRAM

- ▲ LED For use with 12VAC ★ Figure 12 Permote transformer or magnetic transformers only. TEKA Illumination cannot guarantee performance with third party manufacturers' transformers.
- Low Voltage For use with 12VAC remote



 $\underline{\hat{\Lambda}}$ Do not install facing upwards in outdoor installation.

4. Secure canopy to solid surface (i.e. wood, concrete, stucco siding,) using appropriate hardware for the application. (Hardware By Others) Canopy must be flush with surface.

IMPORTANT SAFETY INFORMATION LISTED ON REVERSE READ, FOLLOW, AND SAVE ALL SAFETY AND INSTALLATION INSTRUCTIONS





40429 Brickyard Drive • Madera, CA 93636 • USA 559.438.5800 • FAX 559.438.5900 www.tekaillumination.com • info@tekaillumination.com

RELEASED 9-8-17

REFERENCE NUMBER INS-2139-00