CATALOG NUMBER LOGIC:



#### **CATALOG NUMBER LOGIC**

Example: PM1DRM - TS-12 - 2TRe20 - BZW - SC

#### **MATERIAL**

Aluminum

#### **SERIES**

PM1D - Universal Power Module 1 Dual Remote

#### **MOUNTING**

TS-Length - Tree Strap (Specify adjustable strap length) 18" Standard Min.

#### TRANSFORMER TYPE

2TRe20 - TRe20 Electronic Transformer\*

#### FINISH (See page 2 for full-color swatches)

Standard Finishes (BZP, BZW, BLP, BLW, WHP, WHW, SAP, VER)

Premium Finish (ABP, AMG, AQW, BCM, BGE, BPP, CAP, CMG, CRM, HUG, NBP, OCP, RMG, SDS, SMG, TXF, WCP, WIR)

(Also available in RAL Finishes. See submittal SUB-1439-00)

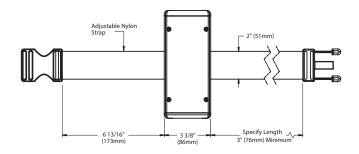
#### **OPTIONS**

 ${\rm SC}$  - Safety Cable for use with Tree Strap Mount. Cable length to match strap length. 18" Standard Min.

MB - Mounting Brackets (Standard on Surface Mount and Monument Mount)

\*For use with LED fixtures. 105-300 VAC. 50/60 Hz. non-dimming.

#### **FRONT VIEW**



## **REMOTE WIRING**

#### **Electronic Transformer**

Remote transformer installations require interconnected wiring between the lamp and transformer (by others). Electronic transformers have specific wiring requirements between these components. Transformer manufacturers regularly recommend the following wiring details for such installations:

 Do not exceed 8 foot overall wiring distance using 12 gauge copper wire.

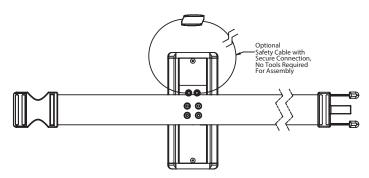
Please consult the factory through your local B-K Lighting Sales Representative prior to finalizing any installation detail utilizing remote transformer wiring.

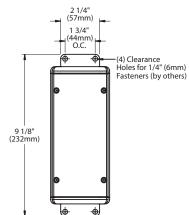
Failure to comply with specific wiring requirements will void product warranty.

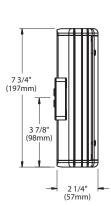
#### **END VIEW**



#### **SAFETY CABLE**







**OPTIONAL MOUNTING BRACKET** 

**SIDE VIEW** 

Textured Forest

Hunter Green

Clear Anodized

Powder (CAP)

(TXF)

(HUG)

#### STANDARD FINISHES



<u>Click Here</u> to view larger, full-color swatches of all available finishes on our website.

#### PREMIUM FINISHES

| Cascade Mtn.  | Rocky Mtn.    | Sierra Mtn      | Aleutian Mtn   |
|---------------|---------------|-----------------|----------------|
| Granite (CMG) | Granite (RMG) | Granite (SMG)   | Granite (AMG)  |
|               |               |                 |                |
| Black Chrome  | Beige (BGE)   | Weathered       | Old Copper     |
| (BCM)         |               | Copper (WCP)    | (OCP)          |
|               |               |                 | 7.4 24 2.46    |
| Antique Brass | Brown Patina  | Sonoran Desert  | Weathered Iron |
| Powder (ABP)  | Powder (BPP)  | Sandstone (SDS) | (WIR)          |
|               |               |                 |                |
| Cream         | Antique White | Natural Brass   |                |
| (CRM)         | (AQW)         | Powder (NBP)    |                |

**TEKA** ILLUMINATION

MADE IN THE USA

Accessories (Configure separately)

## **SPECIFICATIONS**

| ELECTRICAL                             | TRe20 ELECTRONIC<br>TRANSFORMER | For use with LED Power of 'e' Systems. [1] 20VA electronic low voltage transformer 105-330VAC primary voltage. 1 watt minimum load. 20 watt maximum load. 50/60Hz. Non-Dimming. 12VDC secondary voltage. >90% Power Factor. >80% Efficiency (under full load). Inrush current limited to <5A max. Thermal shutdown with auto-restart. Overload, short circuit, and open circuit protection. |
|----------------------------------------|---------------------------------|---------------------------------------------------------------------------------------------------------------------------------------------------------------------------------------------------------------------------------------------------------------------------------------------------------------------------------------------------------------------------------------------|
| PHYSICAL                               | INSTALLATION                    | Universal design for remote low voltage fixtures (specified separately) and permits water-tight installation in three distinct mounting conditions.                                                                                                                                                                                                                                         |
|                                        | TREE INSTALLATION               | Tree Strap mounting system facilitates non-invasive installation. Adjustable nylon strap is mold and mildew resistant and will not hinder tree growth. Optional stainless steel safety cable maintains UPM mounting when nylon strap is disengaged.                                                                                                                                         |
|                                        | HOUSING                         | Tree Strap mounting system facilitates non-invasive installation. Adjustable nylon strap is mold and mildew resistant and will not hinder tree growth. Optional stainless steel safety cable maintains UPM mounting when nylon strap is disengaged.                                                                                                                                         |
|                                        | INSTALLATION TETHER             | Stainless steel cable with integral loop allows cover to temporarily suspend from housing during installation to simplify wire connection and component attachment.                                                                                                                                                                                                                         |
|                                        | PATENTED KNOCKOUTS              | [4] 1/2" NPT, machined aluminum knockouts. High temperature, silicone 'O' Ring for water-tight seal. Patented design allows knockout to be reinserted without compromising seal integrity.                                                                                                                                                                                                  |
|                                        | FINISH                          | StarGuard®, our exclusive RoHs compliant, 15 stage chromate-free process cleans and conversion coats aluminum components prior to application of Class 'A' TGIC polyester powder coating.                                                                                                                                                                                                   |
|                                        | WARRANTY                        | 5 year limited warranty.                                                                                                                                                                                                                                                                                                                                                                    |
|                                        | LISTINGS                        | NEMA 4X / IP-66 Rated Enclosure. UL Listed. Certified to CAN/CSA/ANSI Standards. RoHs compliant. Made in USA.                                                                                                                                                                                                                                                                               |
| CUUS<br>LISTED<br>ROHS∜<br>MADE IN THE |                                 |                                                                                                                                                                                                                                                                                                                                                                                             |

**TEKA** ILLUMINATION

MADE IN THE USA

## PM1DRM (TRe20 ELECTRONIC TRANSFORMER - SURFACE MOUNT)

ORDER FIXTURE SEPARATELY.

DATE: PROJECT: TYPE:

CATALOG NUMBER LOGIC:



#### **CATALOG NUMBER LOGIC**

Example: PM1DRM - SM - 2TRe20 - BZW

#### **MATERIAL**

Aluminum

#### **SERIES**

PM1D - Universal Power Module 1 Dual Remote

#### **MOUNTING**

SM - Surface Mount

#### TRANSFORMER TYPE

2TRe20 - TRe20 Electronic Transformer\*

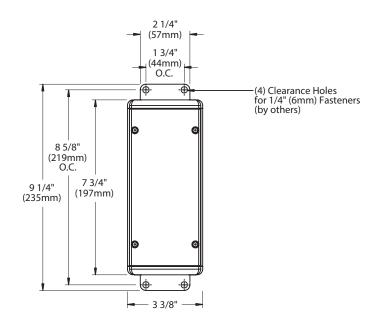
#### FINISH (See page 2 for full-color swatches)

Standard Finishes (BZP, BZW, BLP, BLW, WHP, WHW, SAP, VER)

Premium Finish (ABP, AMG, AQW, BCM, BGE, BPP, CAP, CMG, CRM, HUG, NBP, OCP, RMG, SDS, SMG, TXF, WCP, WIR)

(Also available in RAL Finishes. See submittal SUB-1439-00)

\*For use with LED fixtures. 105-300 VAC. 50/60 Hz. non-dimming.



## **!** REMOTE WIRING

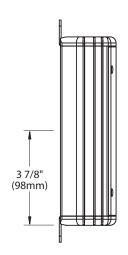
#### **Electronic Transformer**

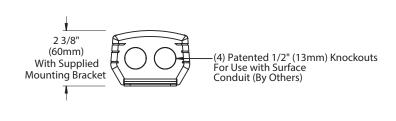
Remote transformer installations require interconnected wiring between the lamp and transformer (by others). Electronic transformers have specific wiring requirements between these components. Transformer manufacturers regularly recommend the following wiring details for such installations:

 Do not exceed 8 foot overall wiring distance using 12 gauge copper wire.

Please consult the factory through your local B-K Lighting Sales Representative prior to finalizing any installation detail utilizing remote transformer wiring.

Failure to comply with specific wiring requirements will void product warranty.





#### STANDARD FINISHES



<u>Click Here</u> to view larger, full-color swatches of all available finishes on our website.

#### PREMIUM FINISHES



**TEKA** ILLUMINATION

MADE IN THE USA

## PM1DRM (TRe20 ELECTRONIC TRANSFORMER - SURFACE MOUNT) ORDER FIXTURE SEPARATELY.

| DATE: | PROJECT: | TYPE: |
|-------|----------|-------|
|-------|----------|-------|

Accessories (Configure separately)

## **SPECIFICATIONS**

| ELECTRICAL | TRe20 ELECTRONIC<br>TRANSFORMER | For use with LED Power of 'e' Systems. [1] 20VA electronic low voltage transformer 105-330VAC primary voltage. 1 watt minimum load. 20 watt maximum load. 50/60Hz. Non-Dimming. 12VDC secondary voltage. >90% Power Factor. >80% Efficiency (under full load). Inrush current limited to <5A max. Thermal shutdown with auto-restart. Overload, short circuit, and open circuit protection. |
|------------|---------------------------------|---------------------------------------------------------------------------------------------------------------------------------------------------------------------------------------------------------------------------------------------------------------------------------------------------------------------------------------------------------------------------------------------|
| PHYSICAL   | INSTALLATION                    | Universal design for remote low voltage fixtures (specified separately) and permits water-tight installation in three distinct mounting conditions.                                                                                                                                                                                                                                         |
|            | SURFACE MOUNT                   | For use with side entry, surface conduits. Stainless steel mounting brackets provide for direct anchor to architectural surfaces in any orientation.                                                                                                                                                                                                                                        |
|            | HOUSING                         | Copper free, aluminum extrusion with die cast end caps. Machined aluminum cover with countersunk holes for flush hardware installation. Tamper-resistant, captive, black oxide stainless steel mounting screws. Front access for ease of installation and inspection. [2] 1/2" NPT female conduit entries per end cap for through wiring.                                                   |
|            | INSTALLATION TETHER             | Stainless steel cable with integral loop allows cover to temporarily suspend from housing during installation to simplify wire connection and component attachment.                                                                                                                                                                                                                         |
|            | PATENTED KNOCKOUTS              | [4] 1/2" NPT, machined aluminum knockouts. High temperature, silicone 'O' Ring for water-tight seal. Patented design allows knockout to be reinserted without compromising seal integrity.                                                                                                                                                                                                  |
|            | FINISH                          | StarGuard®, our exclusive RoHs compliant, 15 stage chromate-free process cleans and conversion coats aluminum components prior to application of Class 'A' TGIC polyester powder coating.                                                                                                                                                                                                   |
|            | WARRANTY                        | 5 year limited warranty.                                                                                                                                                                                                                                                                                                                                                                    |
|            | LISTINGS                        | NEMA 4X / IP-66 Rated Enclosure, UL Listed. Certified to CAN/CSA/ANSI Standards. RoHs compliant. Made in USA.                                                                                                                                                                                                                                                                               |
|            |                                 |                                                                                                                                                                                                                                                                                                                                                                                             |
|            |                                 |                                                                                                                                                                                                                                                                                                                                                                                             |

**TEKA** ILLUMINATION

MADE IN THE USA

## PM1DRM (TRe20 ELECTRONIC TRANSFORMER - JUNCTION BOX - Camlock) ORDER FIXTURE SEPARATELY.

DATE: PROJECT: TYPE:

CATALOG NUMBER LOGIC:



#### **CATALOG NUMBER LOGIC**

Example: PM1DRM - CR - 2TRe20 - BZW - SC

#### **MATERIAL**

Aluminum

#### **SERIES**

PM1D - Universal Power Module 1 Dual Remote

#### **MOUNTING**

CR - Round Camlock Canopy (Recessed Junction Box)

CT - Rectangular Camlock Canopy (Recessed Junction Box)

#### TRANSFORMER TYPE

2TRe20 - TRe20 Electronic Transformer\*

#### FINISH (See page 2 for full-color swatches)

Standard Finishes (BZP, BZW, BLP, BLW, WHP, WHW, SAP, VER)

Premium Finish (ABP, AMG, AQW, BCM, BGE, BPP, CAP, CMG, CRM, HUG, NBP, OCP, RMG, SDS, SMG, TXF, WCP, WIR)

(Also available in RAL Finishes. See submittal SUB-1439-00)

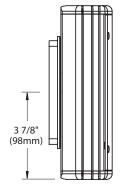
#### **OPTIONS**

MB - Mounting Brackets (Standard on Surface Mount and Monument Mount)

\*For use with LED fixtures. 105-300 VAC. 50/60 Hz. non-dimming.

PROJECT: DATE:

# 7 3/4" (197mm) 3 3/8" (86mm)



**LED Driver** 

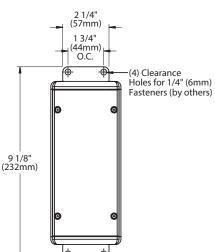
Remote driver installations require inter-connected wiring between the LED and driver (by others). Drivers have specific wiring requirements between these components. Driver manufacturers regularly recommend the following wiring details for such installations:

/!\ REMOTE WIRING

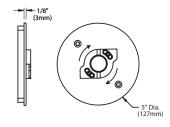
Do not exceed 50 foot overall wiring distance using 12 gauge copper wire.

Failure to comply with specific wiring requirements will void product warranty.

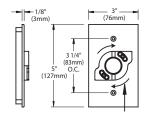
#### **TOP VIEW**



### **SIDE VIEW**



#### ROUND CAMLOCK™ CANOPY



RECTANGULAR CAMLOCK™ CANOPY

#### **OPTIONAL MOUNTING BRACKET**

#### STANDARD FINISHES



Click Here to view larger, full-color swatches of all available finishes on our website.

#### PREMIUM FINISHES



TEKA ILLUMINATION

**MADE IN THE USA** 

## PM1DRM (TRe20 ELECTRONIC TRANSFORMER - JUNCTION BOX - Camlock) ORDER FIXTURE SEPARATELY.

| DATE: | PROJECT:  | TYPE: |
|-------|-----------|-------|
| DAIL. | FINOJECT. | 111 - |

Accessories (Configure separately)

## **SPECIFICATIONS**

| ELECTRICAL | TRe20 ELECTRONIC<br>TRANSFORMER                          | For use with LED Power of 'e' Systems. [1] 20VA electronic low voltage transformer 105-330VAC primary voltage. 1 watt minimum load. 20 watt maximum load. 50/60Hz. Non-Dimming. 12VDC secondary voltage. >90% Power Factor. >80% Efficiency (under full load). Inrush current limited to <5A max. Thermal shutdown with auto-restart. Overload, short circuit, and open circuit protection.                                                                                                                                                                                                           |
|------------|----------------------------------------------------------|-------------------------------------------------------------------------------------------------------------------------------------------------------------------------------------------------------------------------------------------------------------------------------------------------------------------------------------------------------------------------------------------------------------------------------------------------------------------------------------------------------------------------------------------------------------------------------------------------------|
| PHYSICAL   | INSTALLATION                                             | Universal design for remote low voltage fixtures (specified separately) and permits water-tight installation in three distinct mounting conditions.                                                                                                                                                                                                                                                                                                                                                                                                                                                   |
|            | ROUND CAMLOCK CANOPY<br>(RECESSED JUNCTION BOX)          | 5" diameter, machined aluminum construction. Includes stainless steel universal mounting ring for use with 4" octagonal junctionbox. [2] tamper-resistant, black oxide stainless steel mounting screws. 1/8" thick HT-805A silicone foam gasket for water-tight seal. Integral CamLock provides additional 30° adjustment for precision alignment of UPM regardless of junction box orientation. Integral wiper seal maintains water-tight integrity between UPM and junction box. Optional stainless steel mounting brackets may be specified to provide additional anchor to architectural surface. |
|            | RECTANGULAR CAMLOCK<br>CANOPY (RECESSED<br>JUNCTION BOX) | Copper free, aluminum extrusion with die cast end caps. Surface mounted with flow through back channel to prevent water and debris collection. Machined aluminum cover with countersunk holes for flush hardware installation. Tamper-resistant, captive, black oxide stainless steel mounting screws. Front access for ease of installation and inspection. [2] 1/2" NPT female conduit entries per end cap for through wiring.                                                                                                                                                                      |
|            | HOUSING                                                  | Copper free, aluminum extrusion with die cast end caps. Machined aluminum cover with countersunk holes for flush hardware installation. Tamper-resistant, captive, black oxide stainless steel mounting screws. Front access for ease of installation and inspection. [2] 1/2" NPT female conduit entries per end cap for through wiring.                                                                                                                                                                                                                                                             |
|            | INSTALLATION TETHER                                      | Stainless steel cable with integral loop allows cover to temporarily suspend from housing during installation to simplify wire connection and component attachment.                                                                                                                                                                                                                                                                                                                                                                                                                                   |
|            | PATENTED KNOCKOUTS                                       | [4] 1/2" NPT, machined aluminum knockouts. High temperature, silicone 'O' Ring for water-tight seal. Patented design allows knockout to be reinserted without compromising seal integrity.                                                                                                                                                                                                                                                                                                                                                                                                            |
|            | FINISH                                                   | StarGuard®, our exclusive RoHs compliant, 15 stage chromate-free process cleans and conversion coats aluminum components prior to application of Class 'A' TGIC polyester powder coating.                                                                                                                                                                                                                                                                                                                                                                                                             |
|            | WARRANTY                                                 | 5 year limited warranty.                                                                                                                                                                                                                                                                                                                                                                                                                                                                                                                                                                              |
|            | LISTINGS                                                 | NEMA 4X / IP-66 Rated Enclosure. UL Listed. Certified to CAN/CSA/ANSI Standards. RoHs compliant. Made in USA.                                                                                                                                                                                                                                                                                                                                                                                                                                                                                         |
|            |                                                          |                                                                                                                                                                                                                                                                                                                                                                                                                                                                                                                                                                                                       |
|            |                                                          |                                                                                                                                                                                                                                                                                                                                                                                                                                                                                                                                                                                                       |
|            |                                                          |                                                                                                                                                                                                                                                                                                                                                                                                                                                                                                                                                                                                       |
|            |                                                          |                                                                                                                                                                                                                                                                                                                                                                                                                                                                                                                                                                                                       |
|            |                                                          |                                                                                                                                                                                                                                                                                                                                                                                                                                                                                                                                                                                                       |
|            |                                                          |                                                                                                                                                                                                                                                                                                                                                                                                                                                                                                                                                                                                       |
|            |                                                          | <u></u>                                                                                                                                                                                                                                                                                                                                                                                                                                                                                                                                                                                               |

TEKA ILLUMINATION

MADE IN THE USA