DATE: PROJECT: TYPE

CATALOG NUMBER LOGIC:



*Designed for use with 12 VAC. LED transformer.

Requires magnetic low voltage dimmer.

CATALOG NUMBER LOGIC

Example: RGP - 6 - LED - e64 - NSP - A9 - SAP - 12 - 11 - A - 360TK - PP18B

MATERIAL

(Blank) - Aluminum C - Copper

SERIES

RGP - Regatta Directional Path Light

STEM LENGTH (specify inches)

3" (Standard), 6", 12", 18", 24", or 30"

SOURCE

LED - with Integral Dimming Driver (25W min. load when dimmed)*

LED TYPE

e64 - 8W LED/2700K e66 - 8W LED/4000K e65 - 8W LED/3000K e67 - 8W LED/Amber

OPTICS

NSP - Narrow Spot (13°) MFL - Medium Flood (23°)

SP - Spot (15°) WFL - Wide Flood (31°)

ADJUST-E-LUME® (choose output intensity)

A9 (Standard), A8, A7, A6, A5, A4, A3, A2, A1

FINISH (See page 2 for full-color swatches)

Standard Finishes (BZP, BZW, BLP, BLW, WHP, WHW, SAP, VER)

Premium Finish (ABP, AMG, AQW, BCM, BGE, BPP, CAP, CMG, CRM, HUG, NBP, OCP, RMG, SDS, SMG, TXF, WCP, WIR)

Also available in RAL Finishes

Copper Finishes (NAT, BP, GP)

LENS TYPE

12 - Soft Focus 13 - Rectilinear

SHIELDING

11 - Honeycomb Baffle

CAP STYLE

A - 45°

B - 90°

C - Flush

D - 45° Less Weephole (Interior Use Only)

E - 90° Less Weephole (Interior Use Only)

KNUCKLE STYLE

360SL - 360SL Knuckle Mounting System

360TK - 360 TEKA Exclusive Rotational Knuckle Mounting System

OPTION

CLR - Clear Coat Protection (Available on NAT finish only)

MOUNTING

#30 - #30 Clamp on Blades (Includes additional 12" stem for direct burial)

PP18B - 18" Power Pipe Stake with 'B' Cap

PP-TRe20 - Power Pipe T with 18" Stake, TRe20 Electronic Transformer (105-300VAC. 50/60 Hz. Non-Dimming)

SF - Stability Flange (for use with power pipe)

TEKA ILLUMINATION

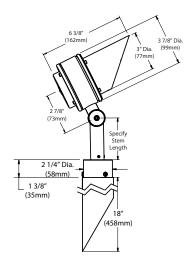
MADE IN THE USA

559.438.5800 | INFO@TEKAILLUMINATION.COM | TEKAILLUMINATION.COM

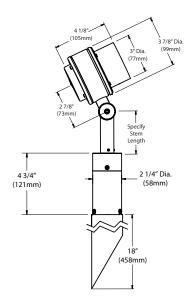
DATE: PROJECT: TYPE:

SIDE VIEW

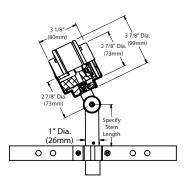
(Shown with **Cap Styles A/D - 45°** mounted on PP)



(Shown with **Cap Styles B/E - 90°** mounted on PP-T)



(Shown with **Cap Style C - Flush** and #30 Clamp On Blades)




STANDARD FINISHES



<u>Click Here</u> to view larger, full-color swatches of all available finishes on our website.

PREMIUM FINISHES



TEKA ILLUMINATION

MADE IN THE USA

559.438.5800 | INFO@TEKAILLUMINATION.COM | TEKAILLUMINATION.COM

REGATTA PATH LIGHT			
DATE:	PROJECT:	TYPE:	

Accessories (Configure separately)

SPECIFICATIONS

ELECTRICAL	WATTAGE	8W LED
	LED	Integrated LED system with 'e' technology is scalable for field upgrade. Modular design with electrical quick disconnects permit field maintenance. High power, forward throw source complies with ANSI C78.377 binning requirements. Exceeds ENERGY STAR® lumen maintenance requirements. LM-80 certified components.
		Integral, constant current driver. 12VAC/VDC input. 50/60Hz. Proprietary input control scheme achieves power factor correction and eliminates inrush current. Output, overvoltage, open-circuit, and short circuit protected. Inrush current limited to <250mA (non-dimming). Conforms to Safety Std. C22.2 No. 250.13-12.
	DIMMING	Line voltage dimmable via magnetic low voltage dimmer. For use with low voltage dimmer with dedicated neutral conductor. For purposes of dimming: Remote magnetic transformer with LED Power of 'e' technology loads should be loaded to 25% of the transformer VA (watts) rated value.
	WIRING	Black, 18/2 coated wire. 150V 60° C rated and certified to UL 1659 standard. Leads extend 6" from fixture to facilitate live splice in suitable enclosure.
	REMOTE TRANSFORMER	For use with 12VAC LED remote transformer or magnetic transformers only. B-K Lighting cannot guarantee performance with third party manufacturers' transformers.
PHYSICAL	MATERIALS	Copper and Brass: Constructed from copper and brass. These enduring metals are inherently corrosion resistant.
		Aluminum: Constructed from Copper-Free aluminum (Type 6061-T6).
	BODY	Made from Cast 360 Aluminum or Cast C836 Red Brass.
	KNUCKLE	Made from 6061-T6 Aluminum or 360 Brass. Fixture head adjustment lock screw. High temperature, silicone 'O' Ring provides water-tight seal and compressive resistance to maintain fixture position.
	CAP	Hand spun from high purity, 14GA (.0641") ASTM 3003- H14 Aluminum or 16GA (.0647") ASTM C101 Copper. Lens alignment lock screws allow for precision adjustment without the redundant opening of the fixture. Choose from 45° cutoff ('A' or 'D'), 1" deep bezel with 90° cutoff ('B' or 'E'), flush lens ('C') cap styles, or 1" deep cutoff with flush mounted lens ('F'). Accommodates up to (2) lens or louver media. 'A' and 'B' caps include weep-hole for water and debris drainage. 'D' and 'E' caps exclude weep-hole and are for interior use only.
	LENS	Shock resistant, tempered, glass lens is factory adhered to fixture cap and provides hermetically sealed optical compartment.
	STEM	Machined from heavy wall 1" O.D. 6061-T6 extruded aluminum tube or 330 extruded brass tube.
	OPTICS	Interchangeable OPTIKIT modules permit field changes to optical distribution. Color-coded for easy reference: Narrow Spot (NSP) = Red. Spot (SP) = Green. Medium Flood (MFL) = Yellow. Wide Flood (WFL) = Blue.
	INSTALLATION	Available for installation in three distinct mounting conditions:
c(UL)us		#30 Clamp on Blades include an additional 12" stem for direct burial and leads extending 60" from fixture to facilitate live splice in suitable enclosure. Available with Copper Fixture only.
C U US LISTED ROHS MADE IN THE		Power Pipe - Provides a clean transition from wiring system to fixture. Schedule 80, 18" PVC housing for direct burial into soil or concrete. Machined 2-1/4" dia. cap for fixture mounting. Stainless steel hardware. Optional 6" diameter, molded stability flange, which simplifies installation and projects into substrate to reinforce housing stability. For use with 12VAC LED remote transformer or magnetic transformers only. TEKA Illumination cannot guarantee performance with third party manufacturers' transformers.
USA		

TEKA ILLUMINATION

MADE IN THE USA

559.438.5800 | INFO@TEKAILLUMINATION.COM | TEKAILLUMINATION.COM

REGATTA PATH LIGHT	IP66 RATED

DATE:	PROJECT:	TYPE:

SPECIFICATIONS

PHYSICAL INSTALLATION Power Pipe with Transformer Housing (Optional) - Additionally features integral transformer housing fully machined from copper-free aluminum. High temperature, silicone 'O' Ring provides water-tight seal. Integral, TRe20 electronic transformer. 105-300VAC primary voltage. 50/60Hz. Non Dimming. 20VA maximum load.

HARDWARE Tamper-resistant, stainless steel hardware. LOCK™ aiming screw is additionally black oxide treated for additional corrosion resistance.

FINISH

Copper and Brass: Natural (NAT): Copper and brass components are sand blasted to expose the porous

metal surface. Over time, and with exposure to the elements, the metals will naturally 'weather' resulting in a unique patina.

Also available with hand-crafted metal finishes including brown patina (BP) and green patina (GP).

Copper and brass components are also available in powder coat finishes.

Optional ceramic clear coat protection (copper and brass components only) seals and protects underlying metals and protects against discoloration, fading, and wear. Highly impervious to chemicals, solvents, and graffiti. For use with natural (NAT) finish.

Aluminum: StarGuard®, our exclusive RoHS compliant, 15 stage chromate-free process cleans and conversion coats aluminum components prior to application of Class 'A' TGIC polyester powder coating.

5 year limited warranty.

UL tested to IESNA LM-79. UL Listed. Certified to CAN/CSA/ANSI Standards. RoHS compliant. Suitable for indoor or outdoor use. Suitable for use in wet locations. Additionally suitable for installation within 4' of the ground. IP66 Rated. Made in USA.



WARRANTY

LISTINGS

LAMP & DRIVER DATA

DATE: PROJECT: TYPE:

DRIVER DATA

Input Volts	InRush Current	Operating	Dimmable	Operation Ambient Temperature
12VAC/DC 50/60Hz	<250mA (non-dimmed)	700mA	Magnetic Low Voltage Dimmer	-22°F - 194°F (-30°C - 90°C)

	LM79 DATA			LM70 DATA		OPTICAL DATA	
TEKA LED #	CCT (Typ.)	CRI (Typ.)	Input Watts (Typ.)	Minimum Rated Life (hrs.) 70% of initial lumens (L70)	Angle	СВСР	Delivered Lumens
e64	2700K	80	8	50,000	13°	6838	486
e64	2700K	80	8	50,000	15°	4016	453
e64	2700K	80	8	50,000	23°	2440	459
e64	2700K	80	8	50,000	31°	933	418
e65	3000K	80	8	50,000	13°	7019	499
e65	3000K	80	8	50,000	15°	4122	465
e65	3000K	80	8	50,000	23°	2504	471
e65	3000K	80	8	50,000	31°	958	429
e66	4000K	80	8	50,000	13°	7245	515
e66	4000K	80	8	50,000	15°	4255	480
e66	4000K	80	8	50,000	23°	2585	486
e66	4000K	80	8	50,000	31°	989	443
e74	Amber (590nm)	~	8	50,000	~	2	2

OPTICS

Optic	Angle	Visual Indicator
NSP - Narrow Spot	13°	Red
SP - Spot	15°	Green
MFL - Medium Flood	23°	Yellow
WFL - Wide Flood	31°	Blue

ARROW SP	OT : 13°	-	Footcandles		
Distance	. @ `	Beam Dia.	e64 2700K	e65 3000K	e66 4000K
4'		1'	428	439	453
8'	A	2'	107	110	113
12'		3'	48	49	50
16'		4'	27	27	28
20'		5'	17	18	18





NOTE: Adjust-e-Lume® dial is set to the factory standard: 9

SPOT : 15°	DOT • 15°			Footcandles			
SPU1:15			rootcandles				
Distance	,A9	Beam Dia.	e64 2700K	e65 3000K	e66 4000K		
4'		1'	245	252	260		
8'		2'	61	63	65		
12'		4'	27	28	29		
16'		5'	15	16	16		
20'		6'	10	10	10		

If using No. 11 Honeycomb Baffle, multiply footcandle values by .80.

EDIUM FLO	DD:23	o _	Footcandles		
Distance	A9	Beam Dia.	e64 2700K	e65 3000K	e66 4000K
4'		2'	153	157	162
8'		3'	38	39	40
12'		5'	17	17	18
16'	\rightarrow	6'	10	10	10
20'		7'	6	6	6

If using No. 11 Honeycomb Baffle, multiply footcandle values by .80.

WIDE FLOO	D:31°		Footcandles		
Distance	.A9`	Beam Dia.	e64 2700K	e65 3000K	e66 4000K
4'		3'	58	60	62
8'		5'	15	15	16
12'		8'	7	7	7
16'		11'	4	4	4
20'	/	13'	2	2	2

If using No. 11 Honeycomb Baffle, multiply footcandle values by .80.